

Your new POP kit for your site has arrived.

This new POP kit contains updated signage for your site with information on our latest campaign. **Runs on-site August 2 - October 31, 2017.**







Checklist

□ OPEN YOUR PROMOTIONAL KIT AND CHECK IT CAREFULLY.

Make sure you received all the promotional elements assigned to your location as shown in the promotional placement diagram.

DISPLAY YOUR NEW BP POP KIT BEGINNING WEDNESDAY, AUGUST 2nd, 2017.

Remove all past BP promotional elements. Refer to the promotional elements placement diagram for details.

Every employee has a chance to help make this program a success! You can also encourage employees to check out **www.mybpstation.com** for more information.

ADDITIONAL INFORMATION ABOUT ON-SITE MATERIALS FOR THE PROMOTIONAL PROGRAM:

- If you need additional promotional elements, contact Global Business Services Americas at 888-BP-HELP-U (888-274-3578), option 3, then 3, then 2. Or go to www.bpconnection.com and select IDL Worldwide under the links section.
- The IDL website will go live with new items starting on 7/21.
- If you require additional BP Driver Rewards Program brochures, contact Global Business Services Americas at 888-BP-HELP-U (888-274-3578), option 3, then 3, then 2.
- If you require additional BP Credit brochures or Fleet applications, contact IDL Worldwide at 1-800-499-4824.







Exterior POP placement diagram — all sites

DISPLAY YOUR PROMOTIONAL ITEMS ON 8/2/2017

PLEASE FOLLOW THESE SPECIAL INSTRUCTIONS.













Pump POP placement diagram all sites (exceptions: NY, NJ, CT, MA, ME, NH and sites that cannot display the crind strips)

DISPLAY YOUR PROMOTIONAL ITEMS ON 8/2/2017

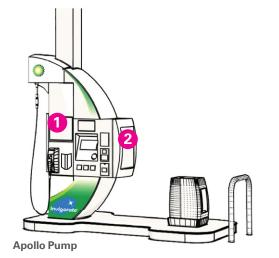


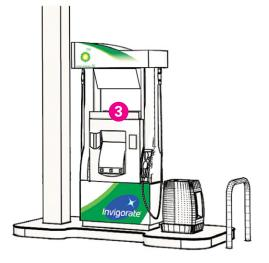
*for Apollo Pumps only











40609CS40

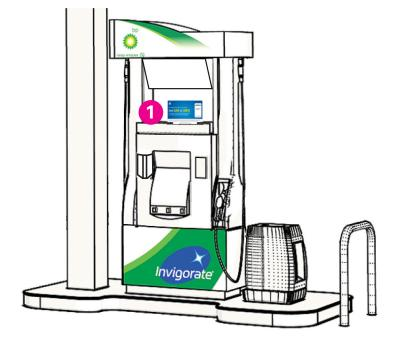






POP placement-only sites that can display crind strips

INSERT CRIND POP. SLIDE CRIND SNAP-IN OVER CRIND POP.







DISPLAY YOUR PROMOTIONAL ITEMS ON 8/2/2017

Pump POP placement diagram — NY (excludes NYC), NJ, CT, MA, ME, NH and sites that cannot display the crind strips



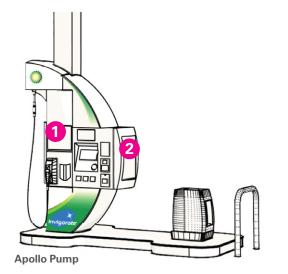








3 Inverted Pump Sign 40609H40 40609OV











Pump POP placement diagram — NYC only

DISPLAY YOUR PROMOTIONAL ITEMS ON 8/2/2017



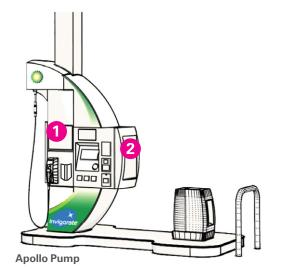








3 Inverted Pump Sign 40609NYH40 40609NYOV











Takedown sheet

IMPORTANT — PLEASE REMOVE ALL SIGNAGE SHOWN BELOW BY TUESDAY, AUGUST 1st, 2017. DISPLAY YOUR PROMOTIONAL ITEMS ON 8/2/2017

Exterior



Apollo Approach



Light Approach



Apollo Decal



Inverted Pump Sign



Crind Strip







Interior POP placement diagram · all sites

DISPLAY YOUR PROMOTIONAL ITEMS ON 8/2/2017











BP Driver Rewards Program Brochures



Door Decal 30926DECAL

Consumer/Fleet Card Display

ADDITIONAL INFORMATION ABOUT ON-SITE MATERIALS FOR YOUR BP POP KIT:

- If you need additional POP, contact Global Business Services Americas at 888-BP-HELP-U (888-274-3578), option 3, then 3, then 2. Or go to www.bpconnection.com and select IDL Worldwide under the links section.
- If you require additional BP Driver Rewards Program brochures, contact Global Business Services Americas at 888-BP-HELP-U (888-274-3578), option 3, then 3, then 2.
- If you require additional BP Credit brochures or Fleet applications, contact IDL Worldwide at 1-800-499-4824.
- Keep your BP Driver Rewards Program and BP Credit brochures displayed in your stores and in the canisters at each pump (see diagrams).







Keep Up Sheet:

IMPORTANT - APPLIES ONLY TO SITES THAT RECEIVED THESE MATERIALS.

Exterior





BP Visa Brochures 40797BPAPP **BP Driver Rewards Program Brochures**



Curb Display Graphic Insert

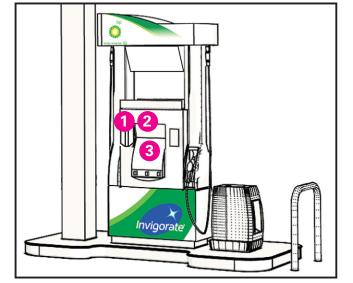


To earn and use rewards at pump, follow these instructions:
1. Press "Yes"
 Enter your loyalty ID number or discount code
3. Press "Enter"
4. Follow prompts on screen
Driver Rewards Members: Log into your account at mybpitation.com to update your loyalty ID number or to link, qualifying credit card to start earning rewards with a single swip
02017 BP Products North America Inc. 405020G



3 Dispenser Graphic Install near dispenser payment area. Replace any current pieces on dispenser with new graphics from kit.*

40609DG01 (Gilbarco/Verifone) 40609DG02 (Wayne) 40609DG03 (Retalix) *CSR training guide included









DISPLAY YOUR PROMOTIONAL ITEMS ON 8/2/2017

Keep Up Sheet:

IMPORTANT - APPLIES ONLY TO SITES THAT RECEIVED THESE MATERIALS.

Interior



*Optional element, call the GBS to order





